

Track-Dumper



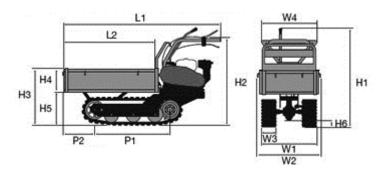


RC 360



Track-Dumper RC 360

Technical Data



	mm	inches
L1	1530 - 1665	60.2 - 65.6
L2	925 - 1060	36.4 - 41.7
H1	965	38.0
H2	885	34.8
Н3	570	22.4
H4	240	9.4
H5	330	13.0
Н6	65	2.6
W1	590	23.2
W2	603 - 983	23.7 - 38.7
W3	170	6.7
W4	520 - 900	20.5 - 35.4
P1	690	27.2
P2	415 - 550	16.3 - 21.7

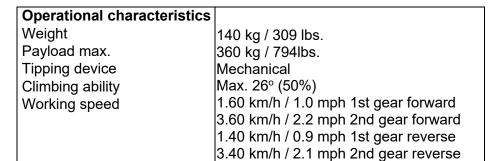
GCV 160
1 cyl. / 4-stroke
135 cm ³
3.3 kW / 4.5 HP
3600/rpm
Reversing starter
Dry cartridge
Seive

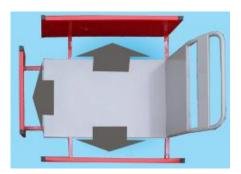


Drive	Toothed gearing
Brake	Automatic safety brake
Guidance	Steering brake
Load carrying beds - adjustable	Length 925-1060 mm / 36.4" - 41.7" Width 603-983 mm / 23.7" - 38.7" Load height 240 mm / 9.4"
Characteristic	The loading area can be increased by pulling out the sides of the bed. The sides of the beds can be pulled
	out completely.



unlock and tip mechanical by hand







orders@gnhardscape.com www.greatnorthhardscape.com 1.800.720.7627